# **New Zealand**

Asia and the Pacific

If historic trends continue, the world won't achieve gender equality until 2108. How is New Zealand performing on gender equality in the SDGs?

The SDG Gender Index covers 144 countries, 98% of the world's girls and women, and 14 of 17 Sustainable Development Goals. It includes 56 indicators capturing gender-related measures across the 2030 Agenda.

2015 Index score

**2020** Index score

**Global Rank** 

**Regional Rank** 

84

**8**5



11

1

Good Good Some progress

out of 144 countries out of 26 countries

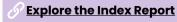
If current trends continue, a girl born this year will

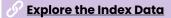
## not in her lifetime

before all women in New Zealand have access to family planning



Find out how old you will be!





Follow us on twitter

### **Best and worst performing indicators since 2015**

Proportion of seats held by women in national parliaments

The extent to which there are legal grounds for abortion

Extent to which the country has laws mandating women's workplace equality

Worst

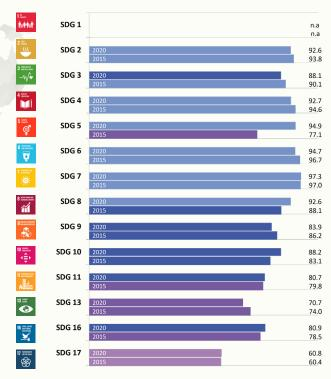
Proportion of women (15+ years) who report they are satisfied with the healthcare quality in their area

Proportion of women (15+ years) who report they are satisfied with efforts to preserve the environment

Proportion of women (15+ years) who report they are satisfied with the quality of roads in city or area where they live

#### ≡EQUAL ≡MEASURES = 2030

#### Score by goal for 2015 and 2020



#### **Scoring system**





Fast progress: Increase by >3 points



**Some progress:** Increased by <3 points and >1 point



No progress: Less than +1 or -1 change in points



**Decline or Wrong direction:** Decline by more than -1 point