Luxembourg

Europe and North America

If historic trends continue, the world won't achieve gender equality until 2108. How is Luxembourg performing on gender equality in the SDGs?

The SDG Gender Index covers 144 countries, 98% of the world's girls and women, and 14 of 17 Sustainable Development Goals. It includes 56 indicators capturing gender-related measures across the 2030 Agenda.

2015 Index score

2020 Index score

Good

Global Rank

Regional Rank

86

Good

87





No progress out

out of 144 countries out of 45 countries

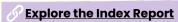
If current trends continue, a girl born this year will

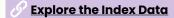
not in her lifetime

see that all women in Luxembourg say they feel safe walking alone at night



Find out how old you will be!





Follow us on twitter

Best and worst performing indicators since 2015



Proportion of women (15+ years) who report that they feel safe walking alone at night in the city or area where they live

Openness of statistics - Indicator coverage and disaggregation

Tax revenue as a percentage of GDP



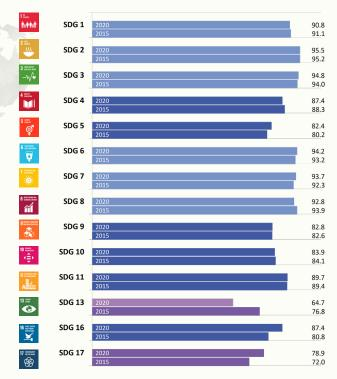
Extent to which the delegation representing the country at the COP meeting is gender balanced

Palma inequality ratio (the share of income of the richest 10% of the population divided by the share of income of the poorest 40%)

Proportion of women (15+ years) who report they are satisfied with the quality of roads in city or area where they live

≡EQUAL ≡MEASURES = 2030

Score by goal for 2015 and 2020



Scoring system





Fast progress: Increase by >3 points



Some progress: Increased by <3 points and >1 point



No progress: Less than +1 or -1 change in points



Decline or Wrong direction: Decline by more than -1 point