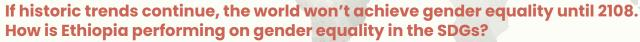
Ethiopia

Sub-Saharan Africa



The SDG Gender Index covers 144 countries, 98% of the world's girls and women, and 14 of 17 Sustainable Development Goals. It includes 56 indicators capturing gender-related measures across the 2030 Agenda.

2015 Index score

2020 Index score

Global Rank

Regional Rank

49

→ 5(



125

20

Very poor

Very poor

Some progress

out of 144 countries out of 36 countries

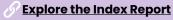
If current trends continue, a girl born this year will

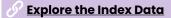
not in her lifetime

see that all women in Ethiopia have access to family planning



Find out how old you will be!





Follow us on twitter

Best and worst performing indicators since 2015

Proportion of ministerial/senior government positions held by women

Proportion of seats held by women in national parliaments

Proportion of women (15+ years) who report that, if in trouble, they have relatives or friends they can count on to help them whenever they need them



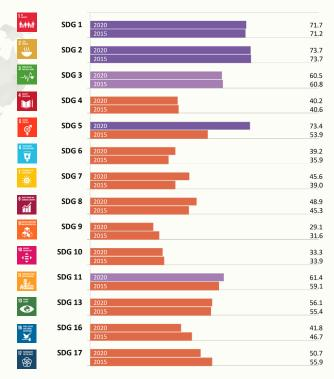
Proportion of women (15+ years) who report that they feel safe walking alone at night in the city or area where they live

Openness of statistics - Indicator coverage and disaggregation

Proportion of women (15+ years) who report they did not have enough money to provide adequate shelter or housing in the past 12 months

≡EQUAL ≡MEASURES ==2030

Score by goal for 2015 and 2020



Scoring system





Fast progress: Increase by >3 points



Some progress: Increased by <3 points and >1 point



No progress: Less than +1 or -1 change in points



Decline or Wrong direction: Decline by more than -1 point