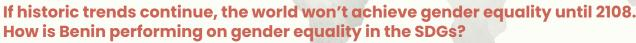


Sub-Saharan Africa



The SDG Gender Index covers 144 countries, 98% of the world's girls and women, and 14 of 17 Sustainable Development Goals. It includes 56 indicators capturing gender-related measures across the 2030 Agenda.

2015 Index score

2020 Index score

Global Rank

Regional Rank

44

→ 5



117

14

Very poor

Very poor

Fast progress

out of 144 countries out of 36 countries

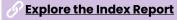
If current trends continue, a girl born this year will

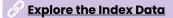
not in her lifetime

see that all women in Benin have access to at least some secondary education



Find out how old you will be!





Follow us on twitter

Best and worst performing indicators since 2015



Openness of statistics - Indicator coverage and disaggregation

Best

Proportion of women (15+ years) who report they are satisfied with the quality of roads in city or area where they live

Proportion of women (15+ years) who report they are satisfied with the quality of water in the city or area where they live

Worst

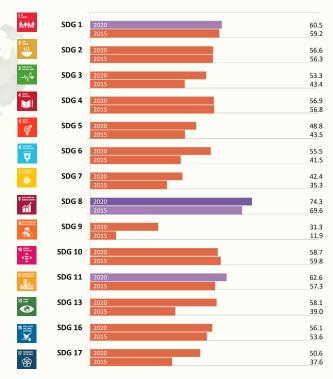
Extent to which women can openly discuss political issues in private and in public spaces

Proportion of women (15+ years) who report they did not have enough money to provide adequate shelter or housing in the past 12 months

Extent to which women have secure, equal and effective access to justice

MEASURES 2030

Score by goal for 2015 and 2020



Scoring system





Fast progress: Increase by >3 points



Some progress: Increased by <3 points and >1 point



No progress: Less than +1 or -1 change in points



Decline or Wrong direction: Decline by more than -1 point